

TOYOTA BETTER HYBRID HAPPY TRUST TOGETHER YOU

EVERY DAY WE LOOK AHEAD, MOVE FORWARD, EVOLVE. OUR PASSION IS ALWAYS TO DELIGHT – WITH A CAR THAT EXCEEDS EXPECTATIONS, THRILLS, EXCITES, REASSURES AND DELIVERS BETTER FOR TODAY'S WAY OF LIFE.

TOYOTA. ALWAYS A BETTER WAY









WITH THE TOYOTA EXPLORE APP, THERE IS MORE EXCLUSIVE CONTENT TO DISCOVER.

- Simply download the free Toyota Explore app to your smartphone or tablet from the App Store or Google play.
- 2. Open the app. Point your device at the page wherever you see the above icon.
- 3. Explore the Auris in more detail.





The Auris is a car you'll look forward to driving, every day. Its bold, dynamic styling immediately catches the eye, while inside its spacious, high-quality environment is both intuitive and beautifully designed. And with the option of Toyota's responsive hybrid powertrain, plus advanced petrol and diesel options, the perfect drive for you awaits.

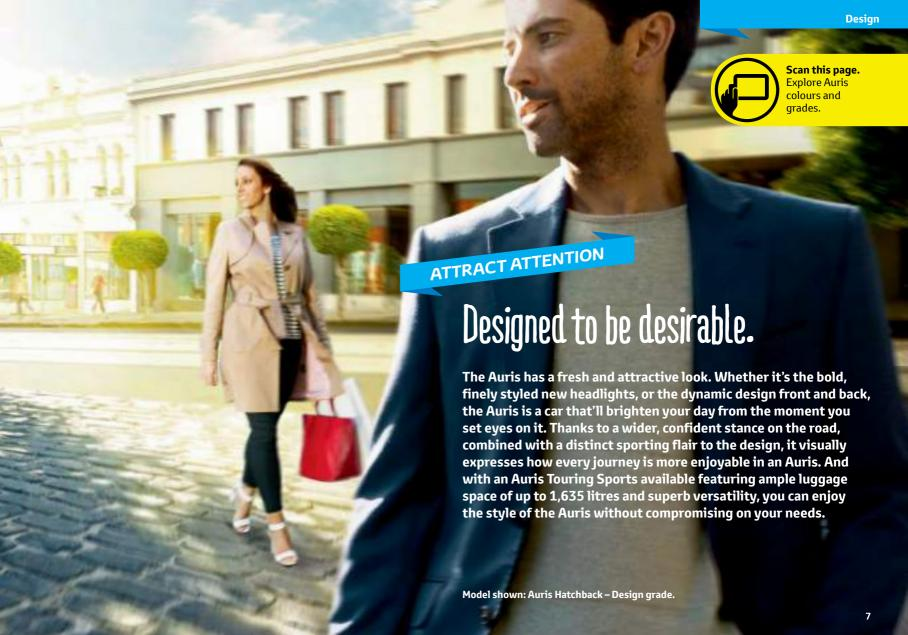
The Auris is once again built at Toyota's state-of-the-art manufacturing facility in Burnaston, Derby. Toyota is proud of its British workforce, and you'll see why from the moment you open the driver's door.

CONTENTS

8 10 14	Design Interior Technology Interior Hybrid	20 22 32	Engines Safety Grades Colours Wheels	38 42 48	Seat trims Options and packs Accessories Specifications Equipment		Glossary Owning your Auris
---------------	--	----------------	--	----------------	---	--	-------------------------------













Control your own music via the Toyota Touch® 2 screen. Connect your devices remotely with Bluetooth® or through a USB socket. Album, artist and track information are displayed on screen for your convenience.



Find your way with clear mapping and concise directions, and benefit from real-time traffic updates, eco-friendly route guidance, speed limit and speed camera warnings, Google local search and Google Street View™, weather updates, parking availability and fuel price information.



Keep in touch easily with Bluetooth® technology. Connect up to five mobile phones, see your SMS messages on screen and access your phonebook.



Take the stress out of reverse parking. On the colour screen you'll see exactly what's behind you when reversing, with static guide lines to make manoeuvring easier.

 Reversing camera not available on Active grade.

A world of information and entertainment at your fingertips.



TOYOTA TOUCH® 2*

The Toyota Touch® 2 multimedia system features an easy-to-use high resolution 7" colour touchscreen. It lets you access and monitor a range of information related to your car. From viewing trip data and climate control settings to customising a number of functions, such as door locks and lighting, you'll find everything you need to make your journeys more comfortable. The system also helps to take the stress out of parking with a reversing camera display.

The Toyota Touch® 2's advanced audio system lets you appreciate your favourite music in rich quality, and view album, artist and track information clearly, all via convenient Bluetooth® or USB connections. Additionally, your audio options can be accessed through the clear touchscreen, letting you select a wide choice of DAB+ stations or enjoy a favourite CD or MP3, so you can appreciate the full, crystal-clear multimedia experience with ease.





TOYOTA TOUCH® 2

Now with three years' free map care and connected services.

Toyota Touch® 2 with Go adds enhanced full-map navigation as well as class-leading connected services, delivered through its wide range of apps. Intuitive navigation provides clear visual display of signposts, junctions and lane guidance as well as speed limit and speed camera warning.

The new auto navigation function lets you programme up to four destinations, for each day of the week. So when you set off within a departure window, your chosen destination will be automatically activated and a route plotted. The system will also show you traffic information, making your daily commutes less of a grind.

In addition, the enhanced multimedia offering available on Excel grade includes features such as 3D maps, voice recognition and text-to-speech.

Compatibility and synchronisation: Device synchronisation and compatibility may depend on a number of factors including the device being used, software versions installed, inbox size and your mobile network. All features are developed to industry-wide standards. Toyota cannot guarantee that all devices will operate or be compatible with our vehicles.







Discover a world of innovative services.

Breakthrough connected services are preinstalled in your system (Toyota Touch® 2 with Go) and are free for the first 3 years.

To activate and access these services simply create a My Toyota account and register your device. You can commence



Toyota Real-Time Traffic powered by TomTom™

Works on real-time traffic flow, alerting you to slow-moving or queuing traffic, with the option to re-route your journey to avoid congestion and save time.





TRAFFIC MONITOR

Provides a clear visual display of any traffic incidents or congestion along your route, estimating any delay to your journey.



DETOUR OPTION

Offers specific information about traffic incidents along your route and suggests a detour option to save you time.



DETOUR INFORMATION

Gives you on-screen graphic information of a detour, along with the delay and additional mileage incurred compared with your current route, for informed journey planning.



Online Applications

Activate apps on your Toyota Touch® 2 with Go navigation system to keep you informed and entertained. Apps are available for everything from the weather, to fuel costs and available parking places, helping you to drive safely and more economically.















the registration process directly from within your vehicle in a few simple steps. By pairing/connecting your phone, you can enjoy many benefits, including innovative Toyota Real-Time traffic powered by TomTom™ and Google Street View™.

TOYOTA ONLINE



Google Street View[™] and Panoramio[™]

Provide imagery of your current location, or a location of your choice, allowing you to start navigating directly from the image, so you'll never be lost.



GOOGLE STREET VIEW™

Simply enter an address for a visual preview of any unknown destination. Six different Google Street View™ images offer a panoramic view to familiarise you with the location and promote peace of mind.



PANORAMIO™ MAP

Maps city landmarks and places of interest to help you discover a new city easily and effortlessly. Simply choose your location of interest from the images shared by the Panoramio™ community.



PANORAMIO™ IMAGES

View the full image of your chosen location and let the navigation system guide you there, taking all the stress out of visiting unfamiliar places of interest.



Online Local Search

Point Of Interest database enhanced by an online search facility. Connects to the internet via your phone, allowing you to search easily for the nearest fuel, restaurant, hospital or any type of place of interest.

Toyota Online services available on Toyota Touch® 2 with Go. Availability of Toyota Online services depends on compatibility with a Bluetooth®-equipped mobile phone (with DUN or PAN Bluetooth® profile) with a data plan. It also requires a mobile network operator that permits tethering.

Toyota Touch® 2 images are for illustration purposes only and may not be to UK specification.















		-17	-		
			CO ₂ ,	Acceleration	Available on
		Fuel consumption*	emissions*		
	Power	consumption			Icon, Business Edition,
	4 2 Potrol Turb	6-Speed Manua	112-125	10.1 secs	Design, Excel
		52.3-58.9	g/km	0-62 mph	
	116	mpg	g/KIII	-	- Usion
	1.2 Petrol Turb	o Automatic	- 410	10.5 secs	Icon, Business Edition, Design, Excel
		55.4-61.4	106-119	0-62 mph	Design, Execution
-	116	mpg	g/km		
	DIN hp			12.6 secs	
	1.33 Petrol 6-S	peed Mariaa.	128	0-62 mph	Active
	99	ביזכ	g/km	0=02	
_	DIM hn	mpg			
	1 4 Diesel 6-Sp	eed Manual	92	12.5 secs	Business Edition
	1.4 Diesel 6-Sp	eed Manual 80.7	92	12.5 secs 0-62 mph	Business Edition
	1.4 Diesel 6-Sp 90	mpg	92 g/km	0-62 mph	
	1.4 Diesel 6-Sp 90	mpg	g/km	0-62 mph	Lean Business Edition,
	1.4 Diesel 6-Sp 90 DIN hp 1.6 Diesel 6-Sp	eed Manual	g/km 108-110	0-62 mph	
	1.4 Diesel 6-Sp 90 DIN hp 1.6 Diesel 6-Sp 112	eed Manual	g/km	0-62 mph	Icon, Business Edition, Design, Excel
	1.4 Diesel 6-Sp 90 DIN hp 1.6 Diesel 6-Sp 112	eed Manual 65.7-67.3	108-110 g/km	0-62 mph 10.5 secs 0-62 mph	Icon, Business Edition, Design, Excel Active, Icon, Business Edition, Design,
	1.4 Diesel 6-Sp 90 DIN hp 1.6 Diesel 6-Sp 112	eed Manual 65.7-67.3	108-110 g/km	10.5 secs 0-62 mph	Icon, Business Edition, Design, Excel
	1.4 Diesel 6-Sp 90 DIN hp 1.6 Diesel 6-Sp 112 DIN hp 1.8 Petrol Hybr	eed Manual 65.7–67.3 mpg id Automatic 72.4–80.7	108-110 g/km 79-91	10.5 secs 0-62 mph 10.9 secs 0-62 mph	Icon, Business Edition, Design, Excel Active, Icon, Business Edition, Design, GB25, Excel
	1.4 Diesel 6-Sp 90 DIN hp 1.6 Diesel 6-Sp 112 DIN hp 1.8 Petrol Hybr	eed Manual 65.7–67.3 mpg id Automatic 72.4–80.7	108-110 g/km 79-91	10.5 secs 0-62 mph 10.9 secs 0-62 mph	Icon, Business Edition, Design, Excel Active, Icon, Business Edition, Design, GB25, Excel
	1.4 Diesel 6-Sp 90 DIN hp 1.6 Diesel 6-Sp 112 DIN hp 1.8 Petrol Hybr 136 DIN hp	eed Manual 65.7–67.3 mpg id Automatic 72.4–80.7 mpg chback. * Combined of	g/km 108-110 g/km 79-91 g/km rycle. see page 48. Mpg and	10.5 secs 0-62 mph 10.9 secs 0-62 mph	Icon, Business Edition, Design, Excel Active, Icon, Business Edition, Design, GB25, Excel
	1.4 Diesel 6-Sp 90 DIN hp 1.6 Diesel 6-Sp 112 DIN hp 1.8 Petrol Hybr 136 DIN hp	eed Manual 65.7-67.3	g/km 108-110 g/km 79-91 g/km rycle. see page 48. Mpg and	10.5 secs 0-62 mph 10.9 secs 0-62 mph	Icon, Business Edition, Design, Excel Active, Icon, Business Edition, Design, GB25, Excel

The Auris features three advanced engine options for a drive you'll love: hybrid, petrol and diesel, providing the ideal solution for every driver. Calm, quiet and smooth, the responsive hybrid powertrain leaves you feeling relaxed and refreshed on every journey. In addition to the hybrid, the Auris is now available with a new 1.2 turbo petrol engine. It possesses the excellent economy you might expect from one so small; but the sparkling performance and low-end torque might just surprise you. And just as impressive is the new 1.6 diesel engine, which offers dynamic performance. With superb handling and hushed refinement, the Auris is a car you'll look forward to driving, every day.

Model shown: Auris Touring Sports - Design grade.





All active safety technologies are intended to be back-up systems only and are not a substitute for safe and attentive driving. The functionality of these systems may be impacted by driving conditions. Further information is available from your local Toyota Centre.

TOYOTA SAFETY SENSE

Keeping you in safe hands.

In the Auris, safety has been raised to new levels. Toyota Safety Sense* adds advanced active safety systems for an even safer and more relaxed drive. Four active safety technologies, Pre-Collision System, Lane Departure Alert, Automatic High Beam with automatic headlights and Road Sign Assist are at the heart of Toyota Safety Sense. On top of that there is, of course, a wide range of additional innovative safety systems. For more information on Auris safety technologies, please scan the QR code on this page.

* Toyota Safety Sense is standard on all grades excluding Active.



Pre-Collision System

Toyota Safety Sense's Pre-Collision System uses a camera and laser to detect other vehicles in the road ahead. When the possibility of a collision is detected the driver is alerted with audio and visual warnings, and brake assistance is activated. If the driver fails to brake in time the brakes automatically engage to prevent or mitigate a collision.



Lane Departure Alert

Using a camera to detect the lane markings in the road ahead, Toyota Safety Sense's Lane Departure Alert will alert the driver with audio and visual warnings if the vehicle starts to deviate from its lane without the turn indicator being applied – the driver can then take corrective action.



Automatic High Beam with automatic headlights

Toyota Safety Sense's Automatic High Beam is designed to optimise visibility during night driving for all road users. A camera detects the lights of oncoming vehicles and leading traffic whilst also monitoring the brightness of street lights. It switches automatically between high and low beam for safer night-time driving.



Road Sign Assist

Toyota Safety Sense's Road Sign Assist monitors the road signs ahead, displaying useful information such as the current speed limit or overtaking restrictions in clear view on the new colour TFT cockpit display. The system also provides a visual and audio warning if you are not following the road sign indication.



Scan this QR code. Find out more on Toyota Safety Sense.

Active

Everything you need, and more than you expected. Active features automatic air conditioning, Bluetooth® connectivity and LED daytime running lights amongst a whole host of features.

- -15" steel wheels with wheel caps
- 15" alloy wheels (Hybrid only)
- Halogen headlights
- LED daytime running lights
- LED rear lights with LED light guide
- Shark-fin antenna
- Monterey dark grey cloth seats with grey inserts
- Front power windows
- Automatic air conditioning
- Push-button start (Hybrid only)
- 3-ring combimeters with LCD display

- 2-ring combimeters with colour TFT screen (Hybrid only)*
- AM/FM radio and USB/AUX connectivity
- 4 speakers

Optional features

- Protection pack
- Chrome pack
- Rear entertainment systems
- Toyota Safety Sense: Pre-Collision System, Automatic High Beam and Dusk Sensors, Lane Departure Alert and Road Sign Assist, colour TFT on 1.33 engine



Model shown is Active Touring Sports.









* Part of optional Toyota Safety Sense for 1.33 engine.

Icon

Icon ramps up the desirability even further, with smart 16" alloy wheels on the outside, plus features like a 3-spoke leather steering wheel and the Toyota Touch® 2 multimedia system inside the car.



Model shown is Icon Hatchback.



Main features (additional to Active)

- 16" alloy wheels
- Front fog lights
- Reversing camera
- Leather steering wheel and gear shift
- Full power windows
- Ventura grey cloth seats with light grey inserts
- 7" touchscreen with Toyota Touch® 2 multimedia system
- Bluetooth® phone connectivity and music streaming
- 6 speakers

— Toyota Safety Sense: Pre-Collision System, Automatic High Beam and Dusk Sensors, Lane Departure Alert and Road Sign Assist, 2-ring combimeters with colour TFT screen

Optional features

- Alternative 16" alloy wheel designs
- Toyota Touch® 2 with Go navigation — Leather seats (choice of 3 designs)
- Protection pack
- Parking pack (front and rear parking sensors)
- Chrome pack — Rear entertainment systems





Business Edition

Our Business Edition offers all the tools to make your working life as comfortable as possible. Including Toyota Touch® 2 with Go navigation, cruise control and heated seats.



- Rear entertainment systems



Design

Design radiates modern styling throughout, with every consideration given to your comfort. It's the style of a true individual, with 17" machinedface alloy wheels, rear privacy glass and cruise control.





Main features (additional to Icon)

- 17" machined-face alloy wheels
- Alcantara® sport seats
- Rear privacy glass
- Cruise control

Optional features

- Alternative 17" alloy wheel designs
- Toyota Touch® 2 with Go navigation
- Toyota Skyview® panoramic roof
- Protection pack
- Parking pack (front and rear parking sensors)
- Chrome pack
- Rear entertainment systems
- Leather seats (choice of 3 designs)

GB25 (Special Edition)

Special Edition produced to celebrate Toyota manufacturing in the UK.

You'll feel sleek and stylish in one of our three distinctive colour combinations. All GB25 grades have an Eclipse Black roof and are available in Pearl White, Aspen Grey or Tokyo Red. Equipped with smart 17" black machinedface alloy wheels and privacy glass, you'll turn heads on every journey.

(additional to Hybrid Design) Main features


— Unique black leather interior including seats, centre console armrest, door trims and decoration line on dashboard

- Black roof
- Black upper front grille
- Black rear spoiler
- Black shark-fin antenna
- Black door mirrors
- Black side sills

Optional features

- _ Toyota Touch® 2 with Go navigation
- Parking pack (front and rear parking sensors)
- Rear entertainment systems





Model shown is Hybrid GB25.



Model Shown is Hybrid GB25.

Excel

The Excel effect begins from the moment you approach the car, with Toyota's Smart Entry & Push-Button Start System. Dual-zone automatic air conditioning and heated driver and front passenger seats make every journey a luxurious experience.

Main features (additional to Icon)

- 17" alloy wheels
- —Automatic LED headlights with LED light guide
- Toyota Touch® 2 with Go navigation
- Power-retractable door mirrors
- Privacy glass
- Automatic wipers — Newport grey/white checked cloth seats with grey leather bolsters and Alcantara® inserts
- Dual-zone automatic air conditioning
- Front and rear parking sensors
- Automatic rear-view mirror
- Heated seats
- Power lumbar support
- Smart Entry & Push-Button Start System

- Intelligent Park Assist
- Enhanced multimedia functionality including voice recognition, textto-speech and 3D maps

Optional features

- Alternative 17" alloy wheel designs
- Toyota Skyview® panoramic roof
- Protection pack
- Chrome pack
- Rear entertainment systems
- Leather seats (choice of 4 designs)







Which colour are you?

With a broad range of colours in solid and metallic finishes, you can have your Auris in exactly the colour to suit you. Light or dark, what will you go for?



1F7 Tyrol Silver⁵



8Q4 Lunar Shadow



1G2 Platinum Bronzes



8T5 Orion Blue⁵



1G6 Aspen Grey⁵



8U6 Denim Blue⁵











3T3 Tokyo Red*

GB25 combinations



2KR Pearl White*/Eclipse Black[§]

Choose one of these 3 specific colour combinations with the new Auris Hybrid GB25, available to suit any lifestyle.



2QT Aspen Grey[§]/Eclipse Black[§]



2PN Tokyo Red*/Eclipse Black^s



Your choice of wheels.

With fresh new designs, temptation awaits when choosing your new alloy wheels.



15" steel wheels with wheel caps (8-spoke) Standard on Active



15" alloy wheels (5-double-spoke) Standard on Active (Hybrid models only)

Options*



16" alloy wheels (5-double-spoke) Standard on Icon and Business Edition



17" machined-face alloy wheels (5-double-spoke) Standard on Design and GB25



17" alloy wheels (5-double-spoke) Standard on Excel



16" Athena alloy wheelsOptional on Active, Icon and
Business Edition grades



16" black machined-face alloy wheels (5-spoke) Optional on Active, Icon and Business Edition grades



16" and 17" Podium II
alloy wheels⁵
16" optional on Active, Icon
and Business Edition grades,
17" optional on Design,
GB25 and Excel grades



17" Pitlane II alloy wheels Optional on Design and Excel grades

- $\hbox{* Optional wheels available at an additional cost.}\\$
- § Available in anthracite machined-face (as shown) or anthracite finish.



Sit comfortably.

With smart fabrics, leather choices and different colour accents across our grades, the Auris offers both attractive style and outstanding comfort whatever you choose.



Monterey dark grey cloth seats with grey inserts Standard on Active



Ventura grey cloth seats with light grey inserts Standard on Icon and Business Edition

Options*



1. Black leather with grey double stitching (alternative colours available)[§] Optional on Active, Icon, Business Edition and Design



Alcantara® sport seats Standard on Design



Black leather with silver cross stitching Standard on GB25



Newport grey/ white checked cloth seats with grey leather bolsters and Alcantara® inserts Standard on Excel



2. Black leather seats Optional on Excel



3a. Black leather with grey double stitching Optional on Excel



3b. Dark red leather with dark contrast double stitching
Optional on Excel (dark red leather also available on seat design 1 for Active, Icon, Business Edition and Design grades)



3c. Grey leather with grey double stitching
Optional on Excel (grey leather also available on seat design 1 for Active, Icon, Business Edition and Design grades)

^{*} Optional trims available at an additional cost.

⁵ This seat design also available in dark red leather with dark contrast double stitching and grey leather with grey double stitching. Colours shown on seat designs 3b and 3c above.



Integrated entertainment

Choose your preferred basic configuration from the six pre-configured options. These can be further tailored by adding extra iPad® holders, DVD players or wireless headphones, which are all available to order separately, at additional cost.

Two types of DVD player are available: a master DVD player, which plays DVDs. These can be combined with another master DVD, allowing each to play different films or combined with a slave DVD, which simply replicates the DVD being played on the master DVD player.

OPTIONS	Powered docks	iPad®	<u> </u>	Wireless
Single iPad® Holder	2	1	0	0
Twin iPad® Holders	2	2	0	0
Single Master DVD Player	2	0	1	0
Single Master DVD Player & iPad® Holder	2	1	1	0
Master & Slave DVD Players	2	0	2	0
Twin Master DVD Players	2	0	2	0

^{*} Options should be ordered in conjunction with the vehicle.



Parking pack§

The Auris is wonderfully easy to park. Even so, when space is tight, you'll find the guidance given by the Toyota parking aid system a big help in avoiding accidental scrapes.

Sensors in the front and rear bumpers link to in-car warning beepers that become progressively more frequent the closer your vehicle gets to an obstacle. Conveniently, the system can be switched off when you don't need it.

[§] Please note this is not the same as the Intelligent Park Assist on Excel Grade. The proximity of the vehicle to obstacles is not displayed in the vehicle.

Options* and packs

Protection pack

You'll want to keep your new Toyota in showroom condition – the cost-effective Protection pack contains all the essential items you'll need.

1. Boot liner

Made of plastic with raised edges to be water- and mudresistant.

2. Front scuff plates§

The polished aluminium finish introduces a compelling detail to your car's interior.

3. Rear bumper plate

With a tough, goodlooking polished steel finish to protect bumper paintwork when loading or unloading the boot.

4. Mud flaps (not shown)

The design minimises water, mud and stones spraying onto your car's body. Includes front and rear.

§ Hybrid vehicles are fitted with Hybrid design scuff plates.







^{*} Options should be ordered in conjunction with vehicle.

Chrome pack

The look is style, sophistication and attention to detail. The Chrome pack's side sills and boot trim combine to emphasise the sculpted contours of your Auris or Auris Touring Sports.

1. Side sills

A dash of chrome skilfully integrated along the side panels.

2. Rear boot trim

The stylish chrome finish highlights your car's distinctive rearend design.





Accessories

Our range of accessories gives you the creative flexibility to add special touches to your car, each item having been designed to complement and enhance your car's features.

Roof rack

Strong yet lightweight aluminium design with integral security locking. Combines with a range of specialised carrying attachments including ski holders, luggage boxes and bicycle holders. (For Auris Hatchback.)

Crossbars

For use with Toyota roof rails fitted to Auris Touring Sports. The crossbars lock onto the rails and provide a secure base for the range of carrying attachments such as ski and luggage boxes and specialised bicycle and ski holders.



Ski boxes

Thule Motion 800 – gloss black (also in gloss silver)



Thule Pacific 700 - silver grey



For those big snow holidays

Thule ski boxes have been custom-designed to exactly the right length, shape and capacity for securely carrying all your winter sports accessories.

Thule Motion 800

Dimensions: 205 cm L x 84 cm W x 45 cm H Internal volume: 460 litres

Maximum content weight: 75 kg*

Holds: 5–7 pairs of skis, 4–5 snowboards

Weight: 21 kg

Thule Pacific 700

Dimensions: 232 cm L x 70 cm W x 40 cm H

Internal volume: 420 litres Maximum content weight: 50 kg* Holds: 6 pairs of skis, 4 snowboards

Weight: 15 kg

Features

- Opens from both sides for easy loading and unloading.
- High security multi-point central locking system.
- Grip-friendly key cannot be removed until all the locking points are closed.
- Fits the Toyota roof rack and Toyota crossbars on roof rails.
- Internal straps for securing the box contents.
- Made of colour-fast UV-resistant ABS plastic.

Ski & snowboard holders

Large ski and snowboard holder



Simply load and go

The holders install easily and lock securely so you can quickly load skis and snowboards whenever the inspiration takes you. They fit onto the Toyota roof rack and Toyota crossbars on roof rails.

Medium size holder





Large size holder





Features

- Weight: 3.2 kg medium, 4.2 kg large.
- Skis secured between soft rubber for grip and to prevent damage.
- Central locking system for maximum security.
- Push release for easy opening with gloved hands.
- Large holder slides to the car side for easy loading and unloading.

Luggage box

Thule Pacific 200 – silver grey



Just right for holidays

For jackets and dresses, shorts, shoes and playthings: a Thule luggage box is perfect to carry all you need for those big holidays and weekends away.

Thule Pacific 200

Dimensions: 175 cm L x 82 cm W x 45 cm H Internal volume: 410 litres Maximum content weight: 50 kg*

Weight: 14 kg

Features

- Opens from both sides for convenient loading and unloading.
- High security multi-point central locking system.
- Grip-friendly key cannot be removed until all the locking points are closed.
- Fits the Toyota roof rack and Toyota crossbars on roof rails.
- Internal straps for securing the box contents.
- Made of colour-fast UV-resistant ABS plastic.

 $[\]mbox{\ensuremath{^{\star}}}$ Maximum content weight is based on the Auris' maximum roof load capacity.

Accessories



Foldable bicycle holder

Carries one or two bicycles and folds for easy installation, handling and storage. Includes a lights and licence plate holder. Storage bag also available.



Bicycle holders



The lockable lightweight design attaches to the Toyota roof rack

Rear bicycle holders

Toyota offers a choice of rear-mounted bicycle holders providing secure transportation and easy loading and unloading.

	loading and unloading.			and has secure wheel and frame grips. It can be fitted on either the left or right side of the car for easy access and the frame grip		
Product highlights:	Easy click	Clamp mounted	Foldable	adjusts at roof height.		
Load capacity (bikes)	2	2 2		1		
Total load capacity (kg)	36	36	60	15		
Dimensions L x W (cm)	105 x 58	105 x 58	123 x 61	159 x 29		
Weight of unit (kg)	14	14 14		4.4		
Fits frame dimensions (mm)	22–70	22–70		20-80		
Vehicle's holding system	Toyota horizontal detachable towing hitch	Any genuine Toyota towing hitch	Any genuine Toyota towing hitch	Fits square and extruded aluminium roof rack/crossbar		
Powerplug/rear lights		13-pin		-		
Safety		Locks bike to carrier		Locks bike to carrier		
		Locks carrier to car		Locks carrier to car		
		One-key system compatible	-			
Fulfils city crash norm		Yes	Yes			
Miscellaneous	Maximum weight per bike: 20	kg. Fits bikes with disc brakes. Tilta	able for easy access to boot.	UV-resistant plastic. Fits wheel width up to 5.6 cm		

Dog guard

The durable mesh design is perfect as a dog guard to stop your pet climbing over the back seats. It can also be used to prevent stacked luggage tumbling into the passenger area. Only available on Touring Sports.



Image shown not to UK specification. Dual-deck floor not available.

Foldable storage box

Keep your boot neat and tidy with this foldable storage box. When in use, the box can carry up to 10 kg and prevents items rolling around whilst on the move. When not in use, the box folds flat for easy storage.



Accessories

1. Chrome boot trim

A dash of chrome to highlight your car's distinctive rear-end design.

2. Side mouldings

Side-panel styling and protection against minor damage. In black or painted to match your car.

3. Side sills

Finished in chrome and shaped to emphasise the Auris side-panel styling.

4. Bumper corner protectors*

Ideally positioned to guard against accidental scrapes. For the front and rear, and in black or painted to match your car.

* Only available on Touring Sports.









SafetyCaring for young passengers needs careful thought. Be assured, with Toyota child restraint seats you have individual options for each age group.

Nothing is left to chance with a Toyota child restraint seat. The fixings are secure, the fabrics are robust and the design offers both safety and comfort. Whether travelling near or far, you can be sure your most precious cargo will be well protected.







Name	Baby-Safe Plus	Baby-Safe Belted Base	Duo Plus	Kid
Suitable for	From birth up to 13 kg (up to 12/15 months)	Compatible with Baby-Safe Plus seat	From 9 to 18 kg (8 months to 4 years)	From 15 to 36 kg (4 to 12 years)
Installation	Baby-Safe belted base or seat belt	Seat belt	ISOFIX or seat belt	Seat belt
Weight (kg)	3.9	6.0	9.0	5.8
Dimensions H x L x D (cm)	57 x 44 x 65	62 x 37 x 86 (while extended)	60 x 46 x 49	67 x 51 x 46

Specifications

•							
ENVIRONMENTAL PERFORM	ANCE	1.4 Diesel (90 hp) 6-Speed Manual	1.33 Petrol (99 hp) 6-Speed Manual	1.2 Petrol Turbo (116 hp) 6-Speed Manual	1.2 Petrol Turbo (116 hp) Automatic	1.6 Diesel (112 hp) 6-Speed Manual	1.8 Petrol Hybrid (136 hp) Automatic
Wheels		15"	16"	16" / 17"	16"/17"	16" / 17"	15"/16"/17"
Fuel consumption – Combined (mpg)	HB TS	80.7 72.4	51.4 50.4	58.9 / 52.3 58.9 / 51.4	61.4 / 55.4 58.9 / 53.3	67.3 / 65.7 68.9 / 65.7	80.7 / 78.5 / 72.4 80.7 / 78.5 / 70.6
Fuel consumption – Urban (mpg)	HB TS	70.6 64.2	40.4 39.8	47.9 / 43.5 47.9 / 42.8	51.4 / 47.9 49.6 / 46.3	56.5 / 55.4 56.5 / 55.4	83.1 / 80.7 / 72.4 80.7 / 78.5 / 72.4
Fuel consumption – Extra Urban (mpg)	HB TS	88.3 80.7	60.1 58.9	67.3 / 58.9 67.3 / 58.9	68.9 / 60.1 65.7 / 58.9	76.3 / 74.3 78.5 / 74.3	83.1 / 80.7 / 72.4 83.1 / 80.7 / 72.4
CO₂ – Combined (g/km)	HB TS	92 100	128 130	112 / 125 112 / 126	106/119 110/122	108 / 110 108 / 110	79/82/91 81/83/92
CO₂ – Urban (g/km)	HB TS	104 115	162 164	137 / 151 138 / 151	126 / 137 130 / 142	129 / 131 129 / 131	79/82/89 81/83/90
CO₂ – Extra Urban (g/km)	HB TS	85 92	108 111	97 / 110 97 / 111	95 / 108 98 / 111	96/98 94/98	78/81/90 80/82/91
Fuel grade – recommended		48 cetane diesel or higher	95 unleaded petrol or higher	95 unleaded petrol or higher	95 unleaded petrol or higher	48 cetane diesel or higher	95 unleaded petrol or higher
Euro class emission		EURO 6	EURO 6	EURO 6	EURO 6	EURO 6	EURO 6
Carbon Monoxide, CO (mg/km)		63.6	251.2	196.8	108.2	412.1	182.3
Hydrocarbons, THC (mg/km)		_	-	32.0	25.7	-	36.6
Hydrocarbons, NMHC (mg/km)		-	-	27.4	21.5	-	33.2
Nitrogen Oxides, NOx (mg/km)		64.0	10.2	39.4	31.7	16.0	5.8
Hydrocarbons, THC & Nitrogen Oxides, NOx (mg/km)		81.1	-	-	_	49.9	-
Particulates, PM (mg/km)		1.12	-	1.55	1.63	0.65	-
Sound level – stationary (dB(A))	HB TS	72 72	73 73	74 74	74 74	77 77	69 74
Sound level – drive-by (dB(A))	HB TS	68 68	73 73	71 71	70 70	72 72	71 74

Quoted mpg & CO₂ figures: All mpg and CO₂ emissions figures stated in this brochure are sourced from official EU-regulated tests. These are provided for comparability purposes and may not reflect your actual driving experience. For further information please see the back cover of this brochure.

ENGINE	1.4 Diesel (90 hp) 6-Speed Manual	1.33 Petrol (99 hp) 6-Speed Manual	1.2 Petrol Turbo (116 hp) 6-Speed Manual	1.2 Petrol Turbo (116 hp) Automatic	1.6 Diesel (112 hp) 6-Speed Manual	1.8 Petrol Hybrid (136 hp) Automatic
Number of cylinders	4, in line	4, in line	4, in line	4, in line	4, in line	4, in line
Valve mechanism	8-valve SOHC	16-valve DOHC with Dual VVT-i	16-valve DOHC, chain drive with VVT-iW (intake) and VVT-i (exhaust)	16-valve DOHC, chain drive with VVT-iW (intake) and VVT-i (exhaust)	16-valve DOHC, chain drive with Hydraulic Valve Clearance Compensation (HVCC)	16-valve DOHC with VVT-i
Displacement (cc)	1364	1329	1197	1197	1598	1798
Fuel injection system	Common-rail system piezo injection	Intake port	Direct injection (D4)	Direct injection (D4)	Common-rail system	Direct injection
Bore x stroke (mm x mm)	73.0 x 81.5	72.5 x 80.5	71.5 x 74.5	71.5 x 74.5	78.0 x 83.6	80.5 x 88.3
Compression ratio	16.5:1	11.5:1	10.0:1	10.0:1	16.5:1	13.0:1
Maximum output (kW @ rpm)	66/3800	73/6000	85/5200	85/5200	82/4000	73/5200
Maximum torque (Nm @ rpm)	205/1400-2800	128/3800	185/1500-4000	185/1500-4000	270/1750-2250	142/4000
Engine code	1ND-TV	1NR-FE	8NR-FTS	8NR-FTS	1WW	2ZR-FXE
Maximum output (DIN hp)	90	99	116	116	112	136*
Electric front motor: type						Permanent magnet AC synchronous motor
Electric front motor: maximum output (kW @ rpm)						60
Electric front motor: maximum torque (Nm @ rpm)						207
Electric front motor: maximum voltage (V)						650
Hybrid vehicle battery: type						Nickel-metal hydride
Hybrid vehicle battery: voltage (nominal) (V)						201.6
Hybrid vehicle battery: number of modules						28
Hybrid vehicle battery: capacity Ah (hr)						6.5

HB = Hatchback

TS = Touring Sports

^{*} Petrol and electric combined total power.

Specifications

TRANSMISSION	1.4 Diesel (90 hp) 6-Speed Manual	1.33 Petrol (99 hp) 6-Speed Manual	1.2 Petrol Turbo (116 hp) 6-Speed Manual	1.2 Petrol Turbo (116 hp) Automatic	1.6 Diesel (112 hp) 6-Speed Manual	1.8 Petrol Hybrid (136 hp) Automatic
Transmission type	Manual	Manual	Manual	CVT	Manual	CVT
Gear 1	3.538	3.538	3.727	2.480-0.396	3.818	2.683
Gear 2	1.913	1.913	2.045		1.913	
Gear 3	1.233	1.392	1.310		1.218	
Gear 4	0.916	1.029	0.971		0.860	
Gear 5	0.675	0.875	0.764		0.790	
Gear 6	0.590	0.743	0.619		0.638	
Reverse gear	3.333	3.333	3.333	2.604-1.680	4.139	2.683
PERFORMANCE	1.4 Diesel (90 hp) 6-Speed Manual	1.33 Petrol (99 hp) 6-Speed Manual	1.2 Petrol Turbo (116 hp) 6-Speed Manual	1.2 Petrol Turbo (116 hp) Automatic	1.6 Diesel (112 hp) 6-Speed Manual	1.8 Petrol Hybrid (136 hp) Automatic
Acceleration 0-62 mph (secs) HB/TS	12.5 / 13.0	12.6 / 13.2	10.1 / 10.4	10.5 / 10.8	10.5 / 10.7	10.9 / 11.2
Drag coefficient HB / TS	0.28	0.29	0.29 / 0.30	0.29 / 0.30	0.28	0.28 / 0.29
SUSPENSION	1.4 Diesel (90 hp) 6-Speed Manual	1.33 Petrol (99 hp) 6-Speed Manual	1.2 Petrol Turbo (116 hp) 6-Speed Manual	1.2 Petrol Turbo (116 hp) Automatic	1.6 Diesel (112 hp) 6-Speed Manual	1.8 Petrol Hybrid (136 hp) Automatic
Front	MacPherson strut	MacPherson strut	MacPherson strut	MacPherson strut	MacPherson strut	MacPherson strut
Rear	Torsion beam	Torsion beam	Double wishbone	Double wishbone	Double wishbone	Double wishbone
BRAKES	1.4 Diesel (90 hp) 6-Speed Manual	1.33 Petrol (99 hp) 6-Speed Manual	1.2 Petrol Turbo (116 hp) 6-Speed Manual	1.2 Petrol Turbo (116 hp) Automatic	1.6 Diesel (112 hp) 6-Speed Manual	1.8 Petrol Hybrid (136 hp) Automatic
Front	Disc	Disc	Disc	Disc	Disc	Disc
Rear	Disc	Disc	Disc	Disc	Disc	Disc
STEERING	1.4 Diesel (90 hp) 6-Speed Manual	1.33 Petrol (99 hp) 6-Speed Manual	1.2 Petrol Turbo (116 hp) 6-Speed Manual	1.2 Petrol Turbo (116 hp) Automatic	1.6 Diesel (112 hp) 6-Speed Manual	1.8 Petrol Hybrid (136 hp) Automatic
Ratio	14.8:1	14.8:1	14.8:1	14.8:1	14.8:1	14.8:1
Turning radius – tyre (m)	5.2	5.2	5.2 / 5.4	5.2 / 5.4	5.2 / 5.4	5.2 / 5.4
Turning radius – body (m)	5.5	5.5	5.5 / 5.7	5.5 / 5.7	5.5 / 5.7	5.5 / 5.7







1475 mm

1485 mm







HB = Hatchback

TS = Touring Sports

Specifications

LOAD CAPACITY		1.4 Diesel (90 hp) 6-Speed Manual	1.33 Petrol (99 hp) 6-Speed Manual	1.2 Petrol Turbo (116 hp) 6-Speed Manual	1.2 Petrol Turbo (116 hp) Automatic	1.6 Diesel (112 hp) 6-Speed Manual	1.8 Petrol Hybrid (136 hp) Automatic
Number of doors		5	5	5	5	5	5
Number of seats		5	5	5	5	5	5
5 seats up: belt line (litres)	HB/TS	337 / 507	337 / 507	337 / 507	337 / 507	337 / 507	337 / 507
5 seats up: roof (litres)	HB/TS	412 / 649	412 / 649	412 / 649	412 / 649	412 / 649	412 / 649
2 seats up: belt line (litres)	HB/TS	767 / 1006	767 / 1006	767 / 1006	767 / 1006	767 / 1006	767 / 1006
2 seats up: roof (litres)	HB/TS	1176 / 1635	1176 / 1635	1176 / 1635	1176/1635	1176/1635	1176/1635
DIMENSIONS & WEIGHTS	5	1.4 Diesel (90 hp) 6-Speed Manual	1.33 Petrol (99 hp) 6-Speed Manual	1.2 Petrol Turbo (116 hp) 6-Speed Manual	1.2 Petrol Turbo (116 hp) Automatic	1.6 Diesel (112 hp) 6-Speed Manual	1.8 Petrol Hybrid (136 hp) Automatic
Fuel tank capacity (litres)		50	50	50	50	50	45
Gross vehicle weight – total (kg)	HB TS	1820 1850	1735 1765	1820 1850	1845 1875	1890 1890	1815 / 1840 1815 / 1865
Kerb weight (kg)	HB TS	1315 1385	1235 1285	1350 1400	1375 1420	1435 1480	1415 (15"/16") / 1425 (17") 1425 (15"/16") / 1465 (17")
Towing capacity with brakes (kg)	1000	1000	1300	1300	1300	0
Towing capacity without brak	es (kg)	450	450	450	450	450	0
Length (mm)	HB/TS	4330 / 4595	4330 / 4595	4330 / 4595	4330 / 4595	4330 / 4595	4330 / 4595
Width (mm)		1760	1760	1760	1760	1760	1760
Height (mm)	HB/TS	1475 / 1485	1475 / 1485	1475 / 1485	1475 / 1485	1475 / 1485	1475 / 1485
Wheelbase (mm)		2600	2600	2600	2600	2600	2600

1515/1525

1515/1525

1515 / 1525

1515 / 1525 / 1535

Front tread (mm)

1525

1535

DIMENSIONS & WEIGHT	rs	1.4 Diesel (90 hp) 6-Speed Manual	1.33 Petrol (99 hp) 6-Speed Manual	1.2 Petrol Turbo (116 hp) 6-Speed Manual	1.2 Petrol Turbo (116 hp) Automatic	1.6 Diesel (112 hp) 6-Speed Manual	1.8 Petrol Hybrid (136 hp) Automatic
Rear tread (mm)	HB TS	1525 1515	1535 1525	1515 / 1525 1505 / 1515	1515 / 1525 1505 / 1515	1515 / 1525 1505 / 1515	1515 / 1525 / 1535 1505 / 1515 / 1525
Overhang, front (mm)		955	955	955	955	955	955
Overhang, rear (mm)	HB/TS	775 / 1040	775 / 1040	775 / 1040	775 / 1040	775 / 1040	775 / 1040
Boot length (mm)	HB/TS	860 / 1395	860 / 1395	860 / 1395	860 / 1395	860 / 1395	860 / 1395
Boot max width (mm)	HB/TS	991 / 1350	991 / 1350	991/1350	991/1350	991/1350	991/1350

ALLOY WHEELS	Active	Icon	Business Edition	Design/GB25	Excel
15" steel wheels with wheel caps (8-spoke)	•*	_	_	_	-
15" alloy wheels (5-double-spoke)	●§	-	-	-	-
16" alloy wheels (5-double-spoke)	-	•	•	-	-
17" machined-face alloy wheels (5-double-spoke)	-	_	-	•	_
17" alloy wheels (5-double-spoke)	-	-	-	-	•
Temporary spare wheel®	•	•	•	•	•

 $[\]bullet$ = Standard

 $[\]circ$ = Optional

^{– =} Not available

^{* 1.33} l Petrol (99 hp) 6-Speed Manual only.

^{§ 1.8} l (Hybrid) (136 hp) Auto only.

Oual-deck floor not available as temporary spare wheel is standard on all grades.

Equipment

EXTERIOR STYLING	Active	lcon	Business Edition	Design	GB25	Excel
Chrome surround on lower front grille	-	-	-	-	-	•
Chrome insert on lower front grille	-	•	•	•	-	_
Black front grille	-	_	-	-	•	-
Black side sills	-	_	-	-	•	-
LED front light guide	-	-	-	-	-	•
LED rear light guide	•	•	•	•	•	•
Body-coloured door mirrors	•	•	•	•	-	•
Black door mirrors	-	-	-	-	•	_
Body-coloured door handles	•	•	•	•	•	•
Shark-fin antenna	•	•	•	•	•	•
EXTERIOR COMFORT	Active	lcon	Business Edition	Design	GB25	Excel
Headlight cut-off reminder	•	•	•	•	•	•
Automatic wipers	-	_	-	_	_	•
Power-adjustable door mirrors	•	•	•	•	•	•
Heated door mirrors	•	•	•	•	•	•
Automatically retractable door mirrors	-	_	-	-	-	•
Remote door locks	•	•	•	•	•	•
Smart Entry & Push-button Start System	-	_	-	-	-	•
Toyota Skyview® panoramic roof	-	-	-	0*	-	0*
INTERIOR STYLING	Active	lcon	Business Edition	Design	GB25	Excel
3-spoke leather steering wheel	-	•	•	•	•	•
Piano black centre console	•	•	•	•	•	•
Fabric armrest on front console box	•	•	•	•	-	_
Leather armrest on front console box	-	-	-	-	•	•
Soft-touch texture on upper dashboard	-	•	•	•	•	_

Excel

Leather-style texture on upper dashboard	-	-	-	-	-	•
Soft-touch texture on lower dashboard	-	•	•	•	•	•
Leather decoration line	-	-	-	-	•	-
Chrome side air vent surrounds	•	•	•	•	•	•
Fabric door trim	•	•	•	•	-	-
Soft-touch door trim	-	-	-	_	-	•
Leather door trims	-	-	-	_	•	-
INTERIOR COMFORT	Active	Icon	Business Edition	Design	GB25	Excel
Push-button start	⊕ §	● §	⊕ §	⊕ §	● §	
Analogue speedometer	•	•	•	•	•	•
Manual tilt steering wheel	•	•	•	•	•	•
Manual telescopic steering wheel	•	•	•	•	•	•
Electric Power Steering (EPS)	•	•	•	•	•	•
• • •				•	•	_
Manual day/night rear-view mirror	•	•	•	•	•	-
Automatic rear-view mirror	-	_	-	- -	-	•
Reversing camera	-	•	•	•	•	•
Static guide lines on reversing camera display	-	•	•	•	•	•
Automatic air conditioning	•	•	•	•	•	-
Dual-zone automatic air conditioning	_	-	-	-	-	•
Pollen air filter	•	•	•	•	•	•
Fixed armrest on front console box	•	-	-	-	-	-
Sliding armrest on front console box	-	•	•	•	•	•
Front sports seats	-	-	-	_	-	•
Leather seats	_	_	_	_	•	0

lcon

Business Edition

Design

GB25

INTERIOR STYLING

Manually height-adjustable driver's seat

Active

•

•

^{● =} Standard

Manually height-adjustable front passenger seat ○ = Optional

^{- =} Not available

^{*} Touring Sports only.

[§] Hybrid only.

Equipment

INTERIOR COMFORT	Active	lcon	Business Edition	Design	GB25	Excel
Power-adjustable lumbar support on driver's seat	-	-	•	_	-	•
Heated driver's & front passenger seats	-	-	•	_	-	•
60:40 split-folding (2nd row) rear seats	•	•	•	•	•	•
Front power windows	•	•	•	•	•	•
Rear power windows	-	•	•	•	•	•
Auto up & down function on driver's window only	•	-	-	_	-	-
Auto up & down function on all power windows	-	•	•	•	•	•
Anti-jam protection on power windows	•	•	•	•	•	•
UV-filter on driver's & front passenger windows	•	•	•	•	•	•
UV-filter on rear windows	•	•	•	_	-	-
Privacy glass on rear windows	-	-	-	•	•	•
Driver's & front passenger personal lights	•	•	•	•	•	•
Rear passenger personal lights	-	•	•	•	•	•
Bootlight	•	•	•	•	•	•
Illuminated entry system	•	•	•	•	•	•
Front 12V power outlet	•	•	•	•	•	•
Rear passenger 12V power outlet	•	•	•	•	•	•
Boot 12V power outlet	•	•	•	•	•	•
Power door locks	•	•	•	•	•	•
Child safety door locks	•	•	•	•	•	•
Key reminder warning	_	_	_	_	_	•
Monochrome multi-information display	•*	-	-	-	-	-
Colour 4.2" TFT multi-information display	●§	•	•	•	•	•
Adjustable Speed Limiter (ASL) switch on steering wheel	-	-	•*	•*	•*	•*
Audio, multimedia and telephone switches on steering wheel	•	•	•	•	•	•
Voice recognition switch on steering wheel	-	••	••	••	••	••

^{● =} Standard * Functional on Excel grade only.

^{○ =} Optional

^{- =} Not available

^{*} Not available on 1.81 (Hybrid) (136 hp) Auto.

^{**} Luggage partition net only available on Touring Sports variant.

[§] Standard on 1.8 Hybrid, optional as part of Toyota Safety Sense on 1.33 engines.

STORAGE	Active	Icon	Business Edition	Design	GB25	Excel
Front console box	•	•	•	•	•	•
Lid on front console box	•	•	•	•	•	•
Single compartment glovebox	•	•	•	•	•	•
Front door pockets	•	•	•	•	•	•
Rear door pockets	•	•	•	•	•	•
Front cup holders	•	•	•	•	•	•
Rear cup holders	•*	•	•	•	•	•
Rear passenger coat hooks (2)	•	•	•	•	•	•
Driver's & passenger seatback pockets	_	-	-	•	•	•
Passenger-only seatback pocket	_	•	•	•	•	_
Luggage partition net**	•	•	•	•	•	•
Shopping bag hooks	•	•	•	•	•	•

MULTIMEDIA	Active	lcon	Business Edition	Design	GB25	Excel
7" multimedia display	_	•	•	•	•	•
Radio and CD player with WMA and MP3	•	-	-	_	_	-
Toyota Touch® 2 multimedia system	-	•	•	•	•	•
Toyota Touch® 2 with Go navigation	-	0	•	0	0	•
4 speakers	•	_	-	_	_	-
6 speakers	_	•	•	•	•	•
Aux-in connector integrated with radio and CD player	•	-	-	_	-	-
USB connector integrated with radio and CD player	•	-	-	_	-	-
Aux-in connector	-	•	•	•	•	•
USB connector	-	•	•	•	•	•
Bluetooth® connectivity	-	•	•	•	•	•
Enhanced multimedia functionality including voice recognition, text-to-speech and 3D maps	_	_	-	-	-	•
Digital Audio Broadcasting (DAB)	_	•	•	•	•	•

Equipment

SAFETY	Active	lcon	Business Edition	Design	GB25	Excel
Anti-lock Braking System (ABS) with Electronic Brake force Distribution (EBD)	•	•	•	•	•	•
Brake Assist (BA)	•	•	•	•	•	•
Emergency Brake-light Signal (EBS)	•	•	•	•	•	•
High-mounted stop light (LED type)	•	•	•	•	•	•
Rear combination lights (bulb type)	•	•	•	•	•	•
Multi-reflector halogen headlights	•	•	•	•	•	-
Automatic LED headlights	-	-	-	-	-	•
Front fog lights	-	•	•	•	•	•
Daytime running lights (LED type)	•	•	•	•	•	•
Turning signal integrated in door mirrors	•	•	•	•	•	•
Adjustable Speed Limiter (ASL)	-	_	•*	●*	•*	•*
Cruise control with switches on the steering wheel	-	-	•	•	•	•
Vehicle Stability Control (VSC)	•	•	•	•	•	•
Traction Control (TRC)	•	•	•	•	•	•
Hill-start Assist Control (HAC)	•	•	•	•	•	•
Tyre Pressure Warning System (TPWS)	•	•	•	•	•	•
Front & rear parking sensors	-	0	0	0	0	•
Reversing camera	-	•	•	•	•	•
Simple Intelligent Parking Assist (Simple IPA)	-	_	_	-	_	•
Immobiliser	•	•	•	•	•	•
Alarm (Hybrid only)	•	•	•	•	•	•
Front seat belt reminder	•	•	•	•	•	•
Rear seat belt reminder	•	•	•	•	•	•
Pre-tensioners and force limiters	•	•	•	•	•	•

SAFETY	Active	lcon	Business Edition	Design	GB25	Excel
Supplemental Restraint System (SRS) airbags – 7 airbags	•	•	•	•	•	•
Front passenger airbag on/off switch	•	•	•	•	•	•
ISOFIX seat fixing	•	•	•	•	•	•
Driver's & front passenger Whiplash Injury Lessening (WIL) seats	•	•	•	•	•	•
Rear headrests (3)	•	•	•	•	•	•
Toyota Safety Sense						
Pre-Collision System	0	•	•	•	•	•
Lane Departure Alert with switches on the steering wheel	0	•	•	•	•	•
Automatic High Beam with automatic headlights	0	•	•	•	•	•
Road Sign Assist	0	•	•	•	•	•
4.2" coloured TFT screen⁵	•	•	•	•	•	•
PERFORMANCE, TRANSPORT & PROTECTION	Active	lcon	Business Edition	Design	GB25	Excel
Stop & Start System	-	•*	•*	•*	-	•*
Black roof rails ^o	•	-	-	_	-	-
Silver roof rails ^o	-	•	•	•	-	•
PACKS	Active	lcon	Business Edition	Design	GB25	Excel
Toyota Safety Sense	0	•	•	•	•	•
Protection pack	0	0	0	0	0	0
Parking pack	_	0	0	0	0	_
Chrome pack	0	0	0	0	-	0
Toyota Touch® 2 with Go navigation	_	0	•	0	0	•
● = Standard ○ = Optional − = Not available * 1	§ 1.33 engines only as part of optional Toyota Safety Sense (standard on 1.8 Hybrid).					

° Roof rails only available on Touring Sports variant.

Glossary

Discover more about the Auris technology*.

* Availability of technology is dependent on vehicle grade.



Follow-me-home headlights

Activated by the driver for added safety and practicality at night, the headlights remain lit for 30 seconds after parking your car to illuminate your path to the front door.




Smart Entry & Push-Button Start (driver, passenger and boot)

Instead of a conventional key, the Smart Entry & Start System features a transmitter that allows you to unlock the doors by pulling the handle and lock them again by pressing a button. To start or stop the engine, simply press the Start/Stop button. All you need to do is carry the Smart Entry key in your pocket or handbag.



Automatic headlights

The dusk sensor monitors light levels and automatically switches on the headlights when the light is low.




Anti-lock Braking System (ABS) with Electronic Brake force Distribution (EBD)

ABS prevents the wheels from locking while braking. EBD complements this by optimising brake force distribution between each wheel to compensate for different loads. Together the two systems help you to maintain steering control when braking heavily.



Automatic wipers

The automatic rain sensor instantly sets the appropriate wiper speed and intervals.



Brake Assist (BA)

If you attempt an emergency stop, BA will detect this and apply additional brake pressure. This enables ABS to work to its maximum potential.




Vehicle Stability Control (VSC)

VSC automatically activates each individual brake as needed and controls engine output to help maintain stability and prevent skidding when turning sharply or cornering on slippery road surfaces.



Hill-start Assist Control (HAC)

HAC helps to ensure a smooth start on steep inclines by applying the brakes for up to 2 seconds after the brake pedal is released. This prevents the vehicle from rolling back. It is activated by pushing the brake pedal harder after stopping as long as the transmission shift lever is in any forward gear position.



Toyota Safety Sense

Toyota Safety Sense adds advanced active safety systems for an even safer and more relaxed drive. Four active technologies – Pre-Collision System, Lane Departure Alert, Automatic High Beam and Road Sign Assist are at the heart of Toyota Safety Sense.



Simple Intelligent Parking Assist (Simple IPA)

Simple IPA automatically manoeuvres you into your chosen parking spot whether between two vehicles or behind one. Using ultrasonic sensors on the front side-bumper to identify a suitable parking space, once engaged, the system automatically performs the steering operations. You simply have to control the reversing speed and let the Simple IPA park your vehicle.



Traction Control (TRC)

If you accelerate too hard and cause the drive wheels to lose grip and begin spinning, TRC will automatically reduce engine power and control brake force to help restore traction.



Supplemental Restraint System (SRS) airbags – 7 airbags

This model is fitted with seven airbags. They include driver's knee airbag, SRS airbags for both driver and passenger, side airbags for the front seats, and SRS curtain shield airbags covering both the front and rear seat passengers.

Owning your Auris.

Servicing your Toyota

Toyota Fixed Price Servicing means you will be sure to know the cost of your service up front. Expertly trained technicians using only genuine Toyota parts will carry out your service at one of over 200 Authorised Toyota Service Centres. The technicians will advise you on the correct service for your car based on the car's age, mileage and service history.

For more information visit toyota.co.uk/service

Service Plans

Inflation-proof pricing with a monthly or one-off payment plan means one less thing to worry about. With Toyota Service Plans the price you're quoted is guaranteed for the duration of your plan. The service, parts and labour are all paid for either in monthly instalments or as a one-off payment at the beginning of your plan.

For more information visit toyota.co.uk/service

Toyota Fixed Price Repairs using Genuine Parts

We offer fixed prices on a number of repair items for your Toyota giving you peace of mind when it comes to managing costs. Also don't forget we only use genuine Toyota parts, all of which come with at least 12 months' warranty (some even offer unlimited mileage warranties); and your car will always be dealt with by a trained Toyota technician.

For more information visit toyota.co.uk/repairs

My Toyota

Whether you're a long-term owner or have recently taken delivery of a new Toyota, there are lots of reasons to join **My Toyota**. Packed with time-saving and convenient features, **My Toyota** ensures everything you need to manage your vehicle ownership is in one place. You'll also gain access to **My Rewards** where you can enjoy great offers and discounts from big brands on everything from family days out to pampering as well as everyday deals.

For more information visit toyota.co.uk/mytoyota or download the **My Toyota** Europe app* now available on iTunes and Android.





Toyota Accessories

Toyota accessories are designed and manufactured with the same care, quality and attention to detail as Toyota vehicles. Tailor-made for your Toyota, they fit perfectly and add a personal touch of style, comfort and practicality. Also, because they've been tested under the most severe conditions, you can have complete confidence in their reliability and durability. To add to the reassurance, every genuine Toyota accessory has a 5-year warranty when purchased together with the vehicle.

For more information visit toyota.co.uk/accessories

Toyota Roadside Assistance

When you buy a Toyota you will automatically receive 12 months' AA Roadside Assistance in the UK and Europe, free of charge; after the first year the cost of Toyota Roadside Assistance is £7 per month when paid by monthly Direct Debit, £72 per annum if paid by annual Direct Debit or £76 per annum when paid by all other payment methods.§

For full terms and conditions please visit toyota.co.uk/roadsideterms

5-Year Toyota Warranty

Every new Toyota comes with a 5-year/100,000-mile (whichever comes first) manufacturer's warranty, covering you against the unlikely event of a manufacturing defect causing a mechanical fault.

For full details, please ask your official Toyota Centre or visit toyota.co.uk/5yearwarranty

Corrosion Cover

The 12-year unlimited mileage cover protects against rust perforation affecting sheet metal body panels as a result of a manufacturing fault. This warranty can also be transferred to any future owner throughout the 12-year period.

Rust and Paint Cover

The 3-year unlimited mileage cover protects against defects and surface rust as a result of a manufacturing fault.

^{*} Features on desktop and app vary.

[§] Prices correct at time of going to print.

Toyota Business Plus

Designed to support business operators and company vehicle drivers, Toyota Business Plus is our promise to help you procure, manage and upgrade your fleet quickly, efficiently and cost-effectively. Business Plus unites our passenger car and commercial vehicle ranges, with tailored services, ensuring fleet managers can keep their company car drivers happy and business costs down.

Our specialist Business Centres promise you sameday access to a business manager or dedicated sales executive. With business offers and interactive wholelife cost modelling tools which consider emissions, fuel economy, servicing, insurance and residual value data, our advisers can accurately compare tax costs against any competitor. Whenever servicing is due, we can offer fixed-price servicing, free local vehicle collection and delivery (with wash and vac), plus a guaranteed booking within 3 days.

Special offers, fixed-price fleet servicing, specialist fleet insurance, business daily hire, Toyota Fleet Financial Services, extended test drives and a dedicated Business Centre Network are just some of the services business customers can expect from Toyota Business Plus.

For more information visit toyota.co.uk/businesscustomers



Toyota Extended Warranty

You have the choice of either the low-user option that restricts you to 15,000 miles per year or 12 months whichever comes first, or the 12-month unlimited mileage cover. You also have a choice between 12 and 24 months' cover (subject to vehicle eligibility). The 24-month option will show a saving over two 12-month Toyota Extended Warranty policies and is available with the low-user option at 30,000 miles or 24 months whichever comes first.

The Toyota Extended Warranty can be renewed until the vehicle is 12 years old with less than 100,000 miles at point of sale, and if a part covered by the Toyota Extended Warranty suffers electrical or mechanical failure at any time during the term, Toyota is committed to fixing it. You don't pay for replacement parts or labour.

For more information visit toyota.co.uk/ extendedwarranty

Toyota Motor Insurance

Toyota Motor Insurance is available for Toyota owners at competitive premiums. To obtain details of the benefits included and to arrange a quotation, please contact your local Toyota Centre or call 0800 350 500.

Flexible Finance from Toyota Financial Services

All our plans offer easy budgeting and peace of mind and **AccessToyota** brings these benefits together in one flexible package.

Toyota Financial Services, Great Burgh, Burgh Heath, Epsom, Surrey, KT18 5UZ.

Finance subject to status to over 18s only. Indemnities may be required. Terms and conditions apply.

TFS is authorised and regulated by the Financial Conduct Authority.





AurisPoint your smartphone or tablet at the graphic and start a new experience.



Auris Touring SportsPoint your smartphone or tablet at the graphic and start a new experience.



ALWAYS A
BETTER WAY

TO **EXPERIENCE** THE **AURIS**, PLEASE CONTACT YOUR LOCAL TOYOTA CENTRE OR VISIT **TOYOTA.CO.UK/AURIS**

While every effort is made to reproduce accurate information, we reserve the right to change specifications, equipment and availability without prior notice. This brochure cannot be regarded as infallible (some of the vehicles shown may not be to exact UK specification), and as such does not constitute an offer for sale of any particular vehicle or specification. For the latest specification and availability, we ask that you contact your local Toyota Centre. Vehicle body colours may differ slightly from the printed images in this brochure. The readability of QR codes present in this brochure may differ according to the scanner used. Toyota cannot be held responsible should your device not be able to read any QR codes or interactive content markers.

Quoted mpg & CO₂ figures: All mpg and CO₂ emissions figures quoted in this brochure are sourced from official EU-regulated test results. These are provided for comparability purposes only and may not reflect your actual driving experience. Fuel consumption varies significantly depending on a number of factors, including driving style, conditions, speed and vehicle weight. In order to allow consumers to compare and make an informed choice between one vehicle and another, there is a European Commission standard (93/116/EC and 692/2008) to measure fuel consumption. This common standard must be adhered to by all manufacturers selling motor vehicles in the EU and is the basis for fuel consumption figures published by each manufacturer. For further information please visit www.dft.gov.uk/vca/fcb/faqs-fuel-consumptio.asp or speak to your local Toyota Centre.

The use of the term 'Toyota Accessories' should not be taken to imply that the products on the accessory pages are actually manufactured by the Toyota Motor Corporation or Toyota (GB) PLC. Toyota (GB) PLC is continually updating and changing specifications of accessories and reserves the right to do so at any time without prior notice.

© 2017 by Toyota Motor Europe NV/SA ('TME'). No part of this publication may in any way be reproduced without the prior written approval of Toyota (GB) PLC.



ta UK